

P.O.P english catalogue

Turco Ex Import Danışmanlık Dış Ticaret İhracat İthalat Limited Şirketi

turcotr.com

"we do the trade you need"




www.turcotr.com








www.turcotr.com







www.turcotr.com



Turco Ex Import Danışmanlık Dış Ticaret İhracat İthalat Limited Şirketi

turcotr.com



www.turcotr.com







www.turcotr.com

TECHNICAL SPECIFICATION

TRADE NAME: Fibrous gypsum plaster elements. PLACE FOR USE: Interior plaster is used for decorating and renovation works. DIRECTIVE: Regulation (EU) No 305/2011 STANDART: TS EN 13279-1 TYPES OF GYPSUM: C1 PHYSICAL FORM: White Powder CONTENT: CaSO4+1/2H2O (hemihydrate gips), retarder POWDER/ WATER RATIO: 100 gr Powder / 70 gr water WATER ABSORPTION: %30-35 SETTING TIME: Minimum 8 min FLOW DIAMETER: 150-200 mm PH: 7-8

SURFACE HARDNESS: Min 4 N/mm² (2 hour) min 10 N/mm² (7 day)

FLEXURAL STRENGTH: Min. 1,5 N/mm² (2 hour) min. 3 N/mm² (7 day)

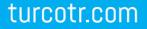
FiRE RESISTANCE: A1 (non flammable product)

SOUND INSULATION WITH DIRECT AIR: NPD (No Performance Decelerated)

THERMAL RESISTANCE: NPD (No Performance Decelerated)

RAGE CONDITION: The bags should be stacked in a dry environment with no airflow, with a maximum of 20 bags on top of the pellet.

STOSAFETY AND HEALTHY: Use gloves, glasses, gloves and a mask for your health and safety during the application. In case of leakage, wash eyes with plenty of water. If accidentally swallowed by the plaster, rinse your mouth.





www.turcotr.com

APPLICATION

Water is poured into the clean gypsum basin. Adhesive Plaster sprinkled into the water in the basin. Continue until sufficient rate is achieved (10 kg gypsum / 7,0 l water

Waiting a couple of minutes for the gypsum absorbs water .Mixing the mortar until reach homogenous mixture. Use low speed mechanical mixer for the ideal mixture.

It is poured into greased molds. It is expected until setting time. Usage time (average) is 8-10 minutes

Condensing Plaster of Paris is removed from the plaster mold. The plaster is ready for use.

CONSIDERATIONS

The molds must be completely dried before application.

All equipment used in the mixing process should be clean.

Molds must be lubricated with mold oil.

Hemp or fiber can be used to increase the strength of the plaster.

Water should not be added to the plaster during mixing of the mortar.

The plasterboard coming out of the mold is completely kept at room temperature until dry.

The floor must be roughened before installation.

Before installation, the floor should be moistened if it very dry.





"we do the trade you need"

Turco Ex Import Danışmanlık Dış Ticaret İhracat İthalat Limited Şirketi

 $(\bigcirc$

export@turcotr.com

Yeşilyurt Mahallesi 70679 Sokak No:6 B-Blok Modakent Sitesi Kat:6 Daire:17 - Seyhan/ ADANA turcotr.com